# High-pressure specifications

# AMD<sub>5</sub><sup>3</sup>\*2 / AMG<sub>5</sub><sup>3</sup>02 / GAMD<sub>5</sub><sup>3</sup>\*2 Series

Pressure specifications  Descriptions	В	Q
Fluid temperature °C	5 to 90	
Working pressure range MPa	$A \rightarrow B$ , $B \rightarrow A$ : 0 to 0.3 (Note 2)	$A \rightarrow B, B \rightarrow A: 0 \text{ to } 0.4$
Back pressure MPa	0 to 0.3 (Note 2)	0 to 0.4
Operation pressure range MPa	NC/NO: 0.4 to 0.5, double acting: 0.35 to 0.4	NC/NO: 0.5 to 0.6, double acting: 0.4 to 0.5

Note 1: Other specifications and external dimensions are the same as the standard type. Note that the fluid temperature is 5 to 90 °C.

Note 2: Fluid pressure range is usable within the range shown in Fig. 1.

Back pressure is the same value as the fluid pressure range ( $B \rightarrow A$ ).

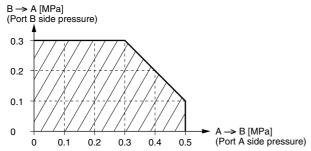
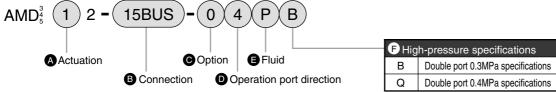


Fig. 1: Working fluid pressure range (B specifications)

#### How to order

### AMD<sup>3</sup>\*2 series





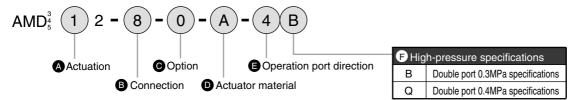
#### Note on model No. selection

Note 1: A to E are the same as standard. See individual model pages for selection. (AMD3\*2: page 10, AMD4\*2: page 20, AMD5\*2: page 28)

Note 2: When combining with the type with a coated metal section (C), with operation port reinforcement ring (R), and base installation (X), designate the model as - (C) (D) (E) CR (F) X.

Note 3: If the F item is Q, the type with a bypass cannot be used.

# AMD<sub>5</sub>\*2 series (stainless steel body)





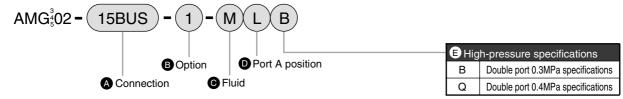
#### Note on model No. selection

Note 1: A to a are the same as the standard stainless steel body. See individual model pages for selection. Note that if no symbol is indicated for **D**, omit the preceding hyphen (-) when indicating the model. (AMD3\*2: page 16, AMD4\*2: page 24, AMD5\*2: page 32)

Read the precautions on pages 7 to 12 in the introduction before use.

How to order



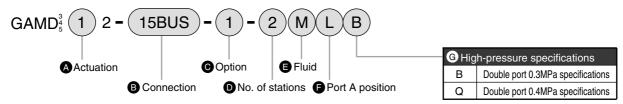


#### Note on model No. selection

Note 1: (A) to (D) are the same as the standard stainless steel body. See pages 40 to 47 for selection.

Note 2: When combining with the type with coated metal section (C), and with operation port reinforcement ring (R), designate the model as - C D CR E.

## GAMD<sub>5</sub><sup>3</sup>\*2 series





#### Note on model No. selection

Note 1: A to D are the same as the standard stainless steel body. See pages 48 to 55 for selection.

Note 2: When combining with the type with coated metal section (C), and with operation port reinforcement ring (R), designate the model as - D E F CR G.